M105T



M105T is a flooded lead acid battery specially designed for frequent deep cycle discharges. It adopts an innovative tubular plate technology, manufactured with die-casting positive spine and patent formula of active material, for high reliability and performance. The battery offers premium service life and power suitable for golf carts, electric and mobility vehicles, floor machines, and other industrial applications.

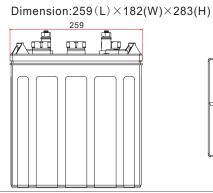


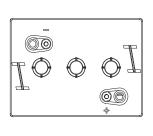
Specifications

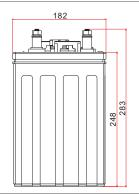
Voltage Per Unit	6V
Capacity	226Ah@20hr-rate to 1.65V per cell @25°C 185Ah@5hr-rate to 1.65V per cell @25°C
Approx Weight	Including electrolyte, 29.0 kg
Internal Resistance	Approx 3.0 mΩ
Operating Temperature Range	Discharge: -40°C to 60°C Charge: -20°C to 50°C Storage: -40°C to 60°C
Optimal Operating Temperature Range	25°C ± 5°C
Float Charging Voltage	6.9 to 7.2 VDC/unit average at 25°C
Maximum Charging Current	36A
Cycle Service	7.95 to 8.55 VDC/unit average at 25°C
Self Discharge	Self-discharge rate less than 3.5% per month at 25°C. Please charge batteries before use.
Container Material	PP
Recommended Single Point Watering Kits	Flow Rite BG-U48V-3 Hydrolink 210006
Torque Setting	10-15Nm

Dimensions

Unit: mm







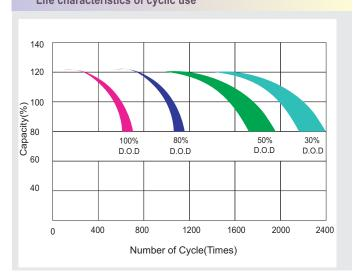
		Con	stant Curr	ent Disch	arge Cha	racteristic	:s:A(25 ℃)			
F.V/Time	30MIN	1HR	2HR	3HR	4HR	5HR	6HR	8HR	10HR	20HR
4.80V	170.5	119.4	69.2	51.8	42.3	37.9	32.9	25.6	21.1	11.7
4.95V	166.6	116.7	67.6	50.6	41.3	37.0	32.1	25.0	20.6	11.3
5.10V	161.9	113.4	65.7	49.2	40.1	36.0	31.2	24.3	20.1	10.9
5.25V	155.8	109.0	63.2	47.3	38.6	34.6	30.0	23.4	19.3	10.4
5.40V	148.7	104.1	60.3	45.2	36.9	33.1	28.7	22.3	18.4	9.9
5.55V	140.9	98.7	57.2	42.8	34.9	31.3	27.2	21.1	17.5	9.1

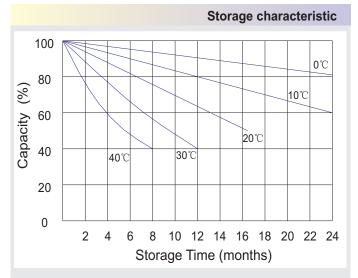
		Con	stant Pov	ver Discha	arge Char	acteristic	s: W(25 ℃)			
F.V/Time	30MIN	1HR	2HR	3HR	4HR	5HR	6HR	8HR	10HR	20HR
4.80V	956.7	689.8	407.7	308.2	251.9	226.1	196.0	152.7	126.3	70.2
4.95V	939.6	675.6	399.2	302.5	247.0	221.7	192.2	149.8	123.8	68.1
5.10V	923.8	657.7	388.7	294.9	240.6	216.0	187.2	145.8	120.4	65.6
5.25V	889.2	632.6	373.8	283.6	231.4	207.7	180.0	140.2	115.8	62.5
5.40V	849.8	607.4	358.9	270.8	221.2	198.3	171.9	133.9	110.6	59.7
5.55V	809.8	579.9	342.7	256.9	209.6	188.0	162.9	126.9	104.8	55.2

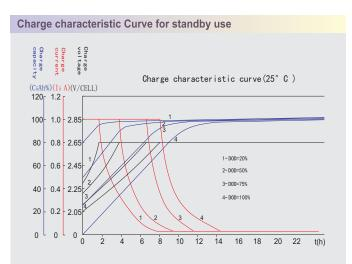
All mentioned values are average values (Tolerance $\pm 2\%$) (Note) The company reserves the right to update the information above without prior notice.

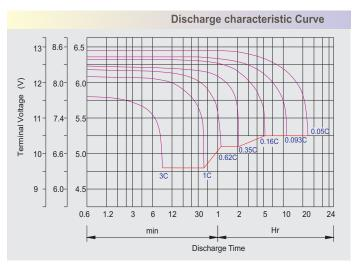


Life characteristics of cyclic use









Discharge Current and Voltage

Final Discharge Voltage (V/cell)	1.75V	1.70V	1.60V
Discharge Current (A)	A ≤ 0.2C	0.2C < A < 1.0C	A ≥ 1.0C

Charge the batteries at least once every six months, if they are stored at 25° C.

Charging Method (C=C5) :

Constant Voltage	0.2Cx2h + 2.65V/cellx12h, max current at 0.2C
Constant Current	0.14Cx6h + 0.07Cx6h

Delta-Q Charge Profile: Algorithm ID 1

C	ycle Service Maintenance & Cautions
*	Avoid over discharging, especially when battery is used in series connections
*	Charge with recommend voltage, ensure battery is fully recharged.
	In general, recharged capacity should be 1.2-1.3 times the discharged capacity.
*	Effect of temperature on cycle charge voltage: -4mV/°C per cell
*	There are a number of factors that will affect the length of cyclic service.
	The most significant are depth of discharge, ambient temperature,
	discharge rate, and the manner in which the battery is recharged.