<u>M875T</u>



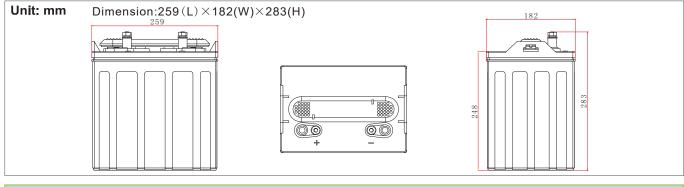


M875T is a flooded lead acid battery specially designed for frequent deep cycle discharges. It adopts an innovative tubular plate technology, manufactured with die-casting positive spine and patent formula of active material, for high reliability and performance. The battery offers premium service life and power suitable for golf carts, electric and mobility vehicles, floor machines, and other industrial applications.

Specifications

Voltage Per Unit	8V				
Capacity	174Ah@20hr-rate to 1.65V per cell @25ºC 144Ah@5hr-rate to 1.65V per cell @25ºC				
Approx Weight	Including electrolyte, 30.0 kg				
Internal Resistance	Approx 3.2 mΩ				
Operating Temperature Range	Discharge: -40°C to 60°C Charge: -20°C to 50°C Storage: -40°C to 60°C				
Optimal Operating Temperature Range	25°C ± 5°C				
Float Charging Voltage	9.2 to 9.6 VDC/unit average at 25°C				
Maximum Charging Current	30A				
Cycle Service	10.6 to 11.4 VDC/unit average at 25°C				
Self Discharge	Self-discharge rate less than 3.5% per month at 25°C. Please charge batteries before use.				
Container Material	PP				
Recommended Single Point Watering Kits	Flow Rite BG-U48V-1 Hydrolink 210005				

Dimensions



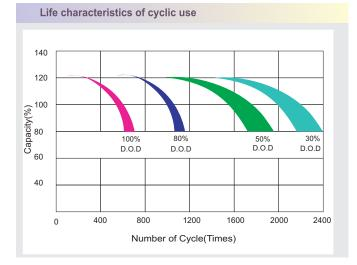
Constant Current Discharge Characteristics:A(25℃)										
F.V/Time	30MIN	1HR	2HR	3HR	4HR	5HR	6HR	8HR	10HR	20HR
6.40V	132.6	92.9	53.8	43.1	32.9	29.5	25.6	19.9	16.4	9.0
6.60V	129.6	90.7	52.6	42.1	32.1	28.8	25.0	19.4	16.1	8.7
6.80V	126.0	88.2	51.1	41.0	31.2	28.0	24.3	18.9	15.6	8.4
7.00V	121.2	84.8	49.1	39.4	30.0	26.9	23.3	18.2	15.0	8.0
7.20V	115.7	81.0	46.9	37.6	28.7	25.7	22.3	17.4	14.3	7.6
7.40V	109.6	76.8	44.5	35.6	27.2	24.4	21.1	16.4	13.6	7.0

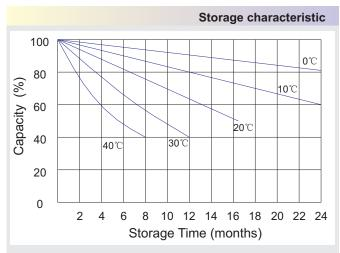
Constant Power Discharge Characteristics:W(25℃)										
F.V/Time	30MIN	1HR	2HR	3HR	4HR	5HR	6HR	8HR	10HR	20HR
6.40V	992.1	715.4	422.8	342.2	261.2	234.5	203.3	158.4	130.9	72.1
6.60V	974.4	700.6	414.0	335.8	256.1	229.9	199.3	155.3	128.4	70.0
6.80V	958.1	682.0	403.1	327.4	249.5	224.0	194.1	151.2	124.9	67.4
7.00V	922.1	656.1	387.7	314.8	239.9	215.4	186.7	145.4	120.1	64.2
7.20V	881.3	629.9	372.2	300.7	229.3	205.7	178.3	138.8	114.7	61.4
7.40V	839.8	601.4	355.4	285.2	217.3	194.9	168.9	131.6	108.7	56.7

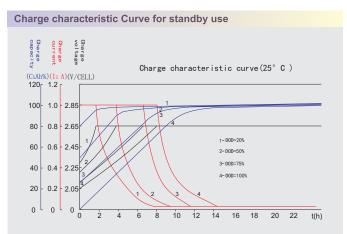
All mentioned values are average values (Tolerance $\pm 2\%$)

(Note) The company reserves the right to update the information above without prior notice.

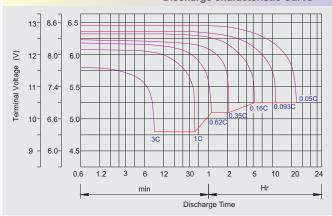








Discharge characteristic Curve



Discharge Current and Voltage

Final Discharge Voltage (V/cell)	1.75V	1.70V	1.60V
Discharge Current (A)	A ≤ 0.2C	0.2C < A < 1.0C	A ≥ 1.0C

Charge the batteries at least once every six months, if they are stored at 25°C.

Charging Method (C=C5) :

Constant Voltage	0.2Cx2h + 2.65V/cellx12h, max current at 0.2C
Constant Current	0.14Cx6h + 0.07Cx6h

Delta-Q Charge Profile: Algorithm ID 1

С	Cycle Service Maintenance & Cautions		
*	Avoid over discharging, especially when battery is used in series connections		
*	Charge with recommend voltage, ensure battery is fully recharged.		
	In general, recharged capacity should be 1.2-1.3 times the discharged capacity.		
*	Effect of temperature on cycle charge voltage: -4mV/°C per cell		
*	There are a number of factors that will affect the length of cyclic service.		
	The most significant are depth of discharge, ambient temperature,		
	discharge rate, and the manner in which the battery is recharged.		